



### Attachments for construction equipment **XTRATILT ROTOBOX TILTROTATOR**







## Good reasons to purchase HKS attachments

#### 1. Our attachments increase the cost-effectiveness of your excavator

With an attachment by HKS. you can move your attachment tools into many new operating positions. Only the attachment pivots or rotates to position the tool. not your excavator. This prevents site damage and saves fuel.

#### 2. Durable quality and reliability are a given!

We manufacture our attachments in our own facility. This way. we maintain control over quality and ensure that you get a durable product. In addition. our attachments are "Made in Germany" with German quality and the greatest precision.

#### 3. Good service for your satisfaction

Our service team provides on-site support everywhere in Germany. In addition. we have a global partner network that can help you if you have problems.

#### 4. Technically innovative and solution-oriented

The connections between our attachments and your excavators and quick couplers are customized. Each dipperstick connection is produced for optimum kinematics and to ensure the greatest tear strength and breakaway torque.

#### 5. Consistent performance ensures smooth operation

Even after many operating hours. the pivot force remains constant and consistent. Neither adjustments nor lubrication are necessary. Save downtime and costs.

#### An overview of our products



#### **TILT ROTATOR**

The Tiltrotator enables you to tilt your attachment ±55° (even higher by request) in both directions and rotate endlessly at the same time. Position your attachment. not your excavator. That saves lots of time and fuel. > Page 18



#### **R**ото**B**ох

The infinite 360° rotation of the RotoBox ensures that you can complete your required tasks in the best way possible. You can always rotate your tool exactly how you need to.

> Page 24



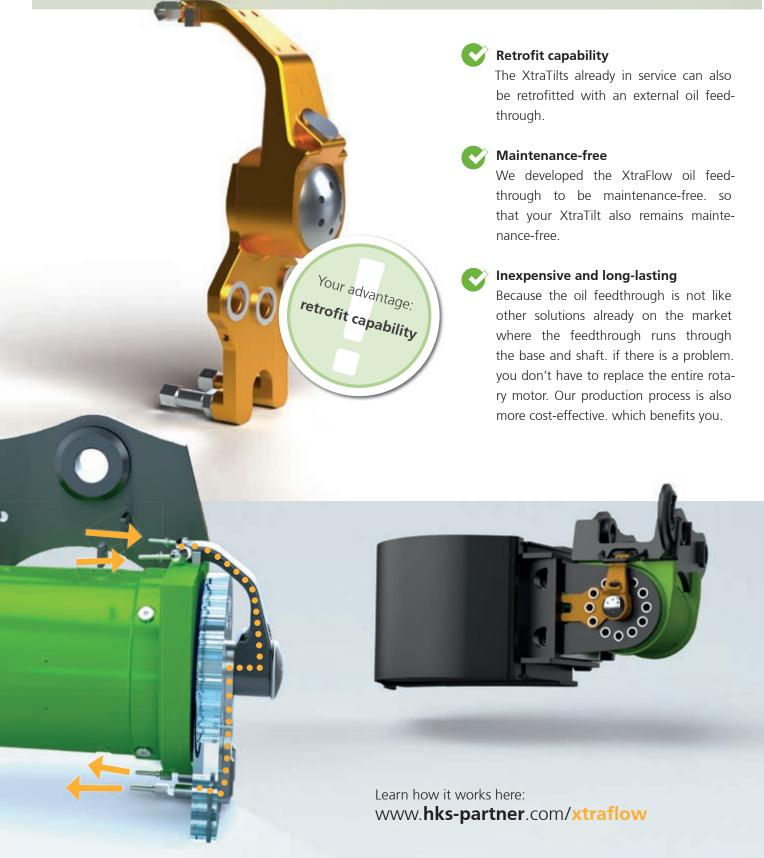
#### **X**TRA**T**ILT

Pivot your attachment tools up to 90° in either direction. This way your tool is always in the correct operating position. The maintenance-free XTRATILT consists of four components. so it is very durable and downtime is the thing of the past.

> Page 30

#### Tired of hoses? The new external XtraFlow oil feedthrough on the XtraTilt is now available as an option

**Retrofit capability. inexpensive. and maintenance-free** – advantages that you only have with an external oil feedthrough. The oil feedthrough is a reliable replacement for your hoses. If you already have an XtraTilt. now you can retrofit it with XtraFlow. This patented solution is adapted perfectly for the XtraTilt and your quick coupler so that the coupler's performance stays the same. And this product. like all the others by HKS. is high quality and durable.





It began in 2021 with the XtraTilt BVC 85, which established the foundation for the new development of the BVC 2.0 series. All of the benefits of the new design are now available in the ton categories from <1 t to 12 t, i.e. up to the BVC 200 size. The key advantages of the BVC 2.0 series are increased stability due to lower weight and greater torque due to shaft improvements. The enclosed wiper is now mounted inside instead of outside as before. This way it provides the same functionality, but it is now protected from the effects of external forces such as UV radiation, high-pressure cleaners, and the welding processes performed during assembly. Here we adapted the experience we gained in mining and industrial applications. Installation dimensions and drilling patterns remain largely unchanged from the previous model.

#### **Details**

- ✓ Lower weight and greater torque
- Enclosed wiper
- ✓ Ton categories from <1 t to 12 t; compatible with all conventional excavators
  </p>
- ✓ Rotating angles 2 x 90° (180°)
- ✓ Operating pressure increased to 210 bar
- ✓ Compatible with all quick couplers (mechanical, hydraulic, fully hydraulic)
- ✓ Customer-specific excavator attachment
- ✓ Maintenance-free
- ✓ Manufactured in Germany
- ✓ Installation dimensions and drilling patterns are nearly identical to the previous BVC series




#### The HKS sensor – 2D and 3D/GPS-ready

The HKS sensor measures the rotation position of the attachment (± 1°) and then transmits the exact position data of the TiltRotator. XtraTilt or RotoBox and respective attachment directly to the excavator operator cab. The inclination sensor for the tilting movements made by an XtraTilt has already been integrated by the manufacturers of GPS control systems. However, with the new sensor from HKS you can now also detect the movements of a RotoBox and a TiltRotator for control systems.

#### **Details**

- ✓ Rotation position (±1°)
- ✓ Suitable for use with any attachment
- ✓ Retrofit capability for all RotoBoxes
- ✓ Can be integrated into 2D and 3D/GPS controls
- Saves time because staking the area is no longer necessary





#### Gripper available as an option

Today it is impossible to imagine working without a gripper as an additional tool. No matter if curbstones need to be moved or pipe laid. a gripper increases the tasks you can do at your construction site. As an option at HKS you receive the appropriate gripper for your XtraTilt. RotoBox. or TiltRotator.

Slim design. powerful three-claw technology and robust housing ensure durability and productivity on every construction site. The gripper can also be easily retrofitted. This way you can add a gripper to products already in service.





#### **Environmentally sound with organic lubricant**

All of the seals we install are suitable for use with organic lubricants. Check with our customer consultants to see if your organic lubricant is appropriate for use with our standard seals. We would also be happy to adapt the seals for your specific requirements.





#### Screws instead of welding

Now assembly is even easier. The new BVS is screwed onto the excavator's fixed dipperstick connection instead of the previous welded attachment. This way the BVS can be mounted and dismounted more quickly. When replacing equipment, the surrounding assembly no longer needs to be altered. A rotary actuator that is structurally identical can be used.

This is particularly advantageous with regard to service intervals because the procedure can be performed more quickly now.

The screw connection is reinforced with a key. This method has been applied for many years for rotary actuators used in mining and industry. It guarantees the highest degree of safety and stability.

#### Details

- ✓ Assembly is easier
- ✓ No welding required
- ✓ Quicker replacement during service
- ✓ Shorter downtimes
- ✓ Improved fixed dipperstick connection
- ✓ Installation dimensions and drilling patterns are nearly identical to the BVC series

#### An app for the TiltRotator

The app displays the rotating angle and rotation position. This enables more precise bucket positioning. The excavator control system interface can also be selected with the app. In addition, the quick couplers for opening and closing can also be operated.





# Adapted to your needs

Standard isn't our thing – our products are individually designed and assembled for you and your excavator. That means that despite additional attachments (XtraTilt. RotoBox. or TiltRotator). we can provide optimum kinematics for your attachment and greater tear strength and breakaway torque.

We adapt each K version to your excavator. We design each connection to the excavator based on customer-specific needs. You can also ask us about purpose-built items to suit your requirements.

#### **X**TRA**T**ILT



## Solo version







XTRATILT K version

Quick coupler adapter frame above
and quick coupler below

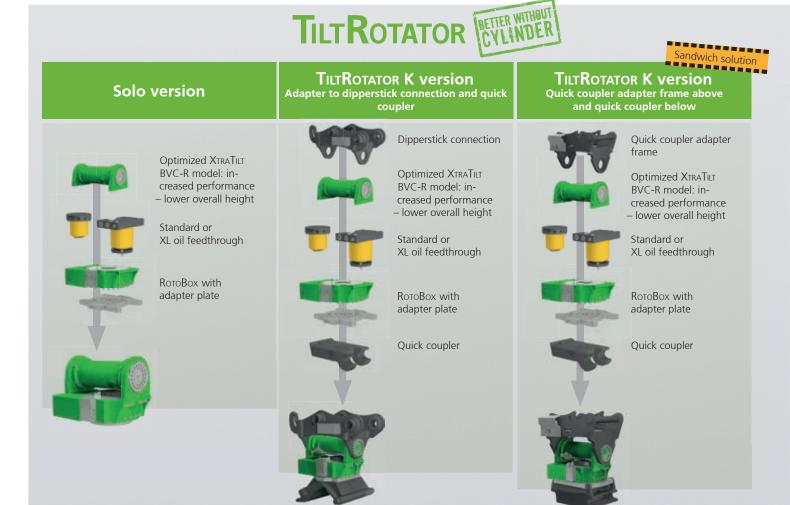


XTRATILT K version
Screwed adapter to dipperstick
connection



#### **R**ото**B**ох



















Combination With adapter to dipperstick connection and quick coupler



Sandwich solution With quick coupler adapter and quick coupler


#### Combinations



Combination With adapter to dipperstick connection and quick coupler



Sandwich solution With quick coupler adapter and quick coupler



Direct attachment For connecting directly to the bucket



With lugs With lugs for direct connection With welded or screwed With oil feedthrough as an option



Combination dipperstick connection new and quick coupler



Sandwich solution With quick coupler adapter and quick coupler



Direct attachment For connecting directly to the bucket

## Sandwich – the solution

The HKS sandwich solution enables a TILTROTATOR to be equipped with a quick coupler instead of a fixed adapter to dipperstick connection. for instance. which means that the excavator driver can use the TILTROTATOR like a standard attachment. The lower quick coupler is still responsible for the changeover of attachments.

**FLEET MANAGEMENT.** The HKS product can be used for your entire fleet.

**ATTACHMENTS.** Existing attachments can still be used without the need for conversion. At the same time. all conventional attachments can be combined with the HKS product for all carrier devices.

**INDEPENDENCE.** The carrier device can still be operated by untrained personnel with no TILTROTATOR/ROTOBOX/XTRATILT experience.

**NO TEAR-OUT FORCE LOSSES.** The HKS product can be removed if necessary. and the carrier device works at full power upon start-up.

**WEIGHT REDUCTION.** Should the lifting load be too high for the carrier device. the HKS product can be removed for this extreme application.

**QUICK COUPLER.** Both mechanical and fully hydraulic quick-coupler systems can be used and combined. At the same time. it is also possible to use two different systems.

#### Modular "TILTROTATOR"

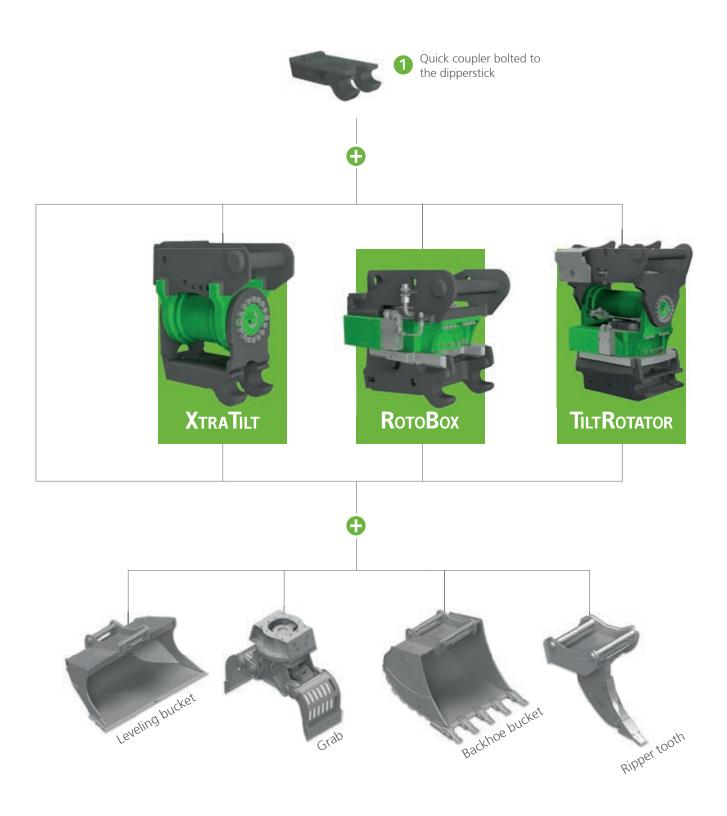
Along with a ROTOBOX or XTRATILT in a sandwich design. you have combined a flexible. modular TiltRotator.

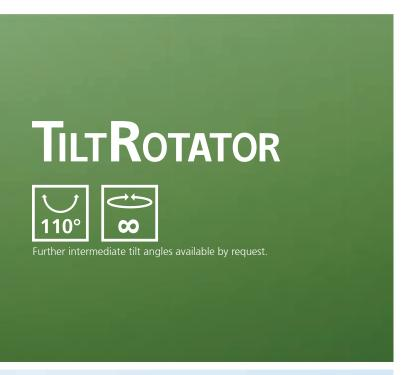




#### Sandwich solution – flexibly replaceable

Here are some examples of how the sandwich solution allows you to work flexibly. You can use the right tool for the work at hand, at any time. As a combination with or without HKS products.







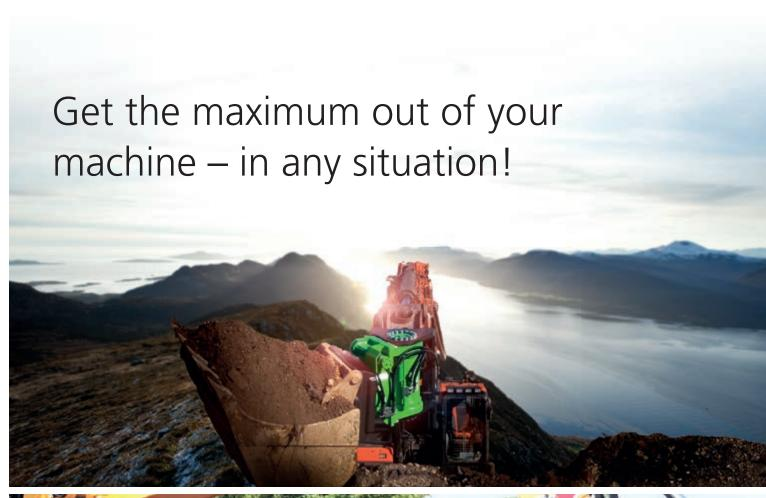
- 2 x 55° simultaneous tilting and endless rotation
- This solution for attachments allows them to be positioned and held in place in the machine's operating area
- More efficient machine utilization rate and related cost reduction with the TILTROTATOR

The TILTROTATOR enables you to tilt your attachment ±55° (even higher by request) in both directions and rotate endlessly at the same time. These two functions provide three-dimensional positioning easily and accurately. increasing your efficiency and productivity.

With its compact and robust tilt unit. the TILTROTATOR is an incomparable alternative to conventional wider cylinder variants. which are prone to faults. An optimized XtraTilt with extended torque and reduced overall height is used for the TILTROTATOR

#### **Details**

- ✓ Standard tilt angle of 2 x 55° (even higher by request)
- ✓ Holding torque of up to 90.000 Nm
- ✓ Torque of up to 43.000 Nm
- ✓ In 10 models for a carrier device weight of up to 55 t
- ✓ Up to 8 rotations per minute
- ✓ Modular system design





Lower
consumption –
greater
performance











#### Product advantages

#### More efficient machine utilization rate

- Optimized working width makes it possible to attach narrower and lighter implements. which reduces weight and makes excavation more precise
- ✓ Extended radius of action in a stationary position
- ✓ Larger tilt angle
- Quick coupler accommodates implements from any standing position of the carrier device
- ✓ Increases the mobility of your attachments. optimizes their range of operation

Indispensable for gardening and landscaping. drainage channel construction and civil engineering!

#### **Reduces construction site costs**

- Less readjustment of the vehicles saves time and fuel. reduces wear and tear to the machine
- Fewer maintenance requirements and less lubrication reduce downtimes
- ✓ Increased machine utilization rates of up to 40% shorten the amortization period
- Easy retrofitting of existing machinery thanks to compatibility with all quick couplers and carrier devices
- Maximum accessibility and precise maintenance of the selected operating positions
- More orders can be completed during the same amount of time

### The difference is crucial



#### Conventional models

Minimum working width

Protruding. obstructive cylinders. Problems with excavating

Damage to the cylinders caused by soil. stones and dirt

Continuous re-lubrication/ greasing of the cylinder bearing necessary

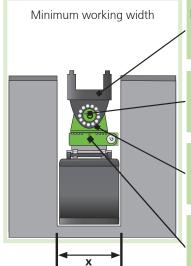
Bearings susceptible to maintenance

Restricted tilt angle and angle-dependent tilt torque

HKS TILTROTATOR







Narrower installation width. compact. robust. not sensitive to dirt. powerful

Greater accessibility thanks to greater tilt angle

Lower maintenance costs due to longer service intervals

Maintenance-free. strong friction bearings

Constant tilt torque. regardless of tilt angle

Simplified representation



#### Conventional models

HKS TILTROTATOR





During a tilting or pivoting movement. the excavator operator cannot see the protruding cylinder when the machine is lowered into the recess and cannot know if the cylinder is scraping up against the wall. The cylinder version is irritating!



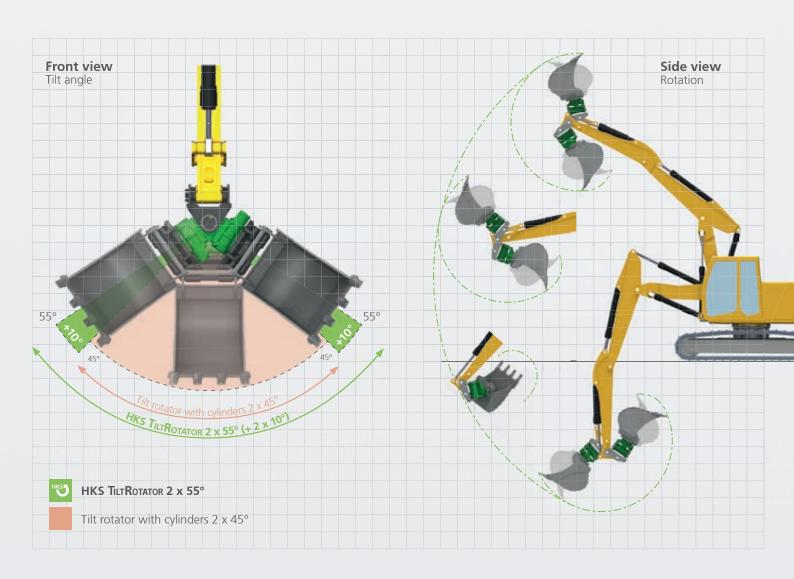


Simplified representation

Without a cylinder there are no difficulties during a lowering operation. The excavator operator can concentrate fully on the work that needs to be done.



#### Accessibility of operating positions



#### **R**ото**B**ох





- Continuous rotating in both directions
- The RotoBox for positioning and holding attachments in place
- Even more freedom of movement thanks to an extended radius of action
- Use of narrower implements possible due to the new. narrower installation width

Extend your action radius to 360° with the RotoBox. This enables more flexible operation in a stationary position and additional fields of operation. Hydraulic tools requiring a large amount of oil can also be optimally used with the optional oil feedthrough. Together with our experts in sales you will find the RotoBox that meets the needs of your special applications.

#### **Details**

- ✓ Torque of up to 12.000 Nm
- ✓ Up to 8 rotations per minute
- ✓ Operating pressure of up to 175 bar
- ✓ In 8 sizes for a carrier device weight of up to 55 t









# Flexible and robust



#### The RotoBox

The current generation of the RotoBox is based on a completely new design. Here we significantly reduced overall height and weight and simultaneously maximized durability. The installation width was also optimized and now narrower and therefore lighter implements can be attached.

The two oil feedthroughs. with a flow rate of up to 500 l/min.. ensure even greater flexibility. Depending on the individual case. you can select our standard design to save on weight and fuel or the large oil feedthrough for more powerful performance.

#### Product advantages

#### ✓ Precise operation:

exact maintenance of the selected position. thanks to low-backlash gears and precise holding torques.

#### ✓ Great flexibility:

compatible with all quick couplers and carrier devices and. due to the new installation width. narrower implements can be attached.

#### ✓ Faster operation:

thanks to an endlessly rotating 360° action radius. your attachments achieve considerably more operating positions. For instance, by rotating the bucket a backhoe bucket can quickly be turned into a face bucket.

#### ✓ Long service life:

thanks to high strength steel casting and a worm drive gear running in oil. downtimes are minimized. and a high utilization rate of your machine is guaranteed.

#### ✓ Cost savings:

no additional rotator required for hydraulic tools.

#### Product advantages at a glance



- The RotoBox can be equipped with one of two different oil feedthroughs

   either to reduce weight (standard) or to achieve more powerful performance (XL). It is also available without oil feedthrough.
- The hydraulic motor is integrated into the housing with perfect protection.
- The housing is made of high strength cast steel. This reduces weight and ensures durability.
- Instead of the blind hole threads in the housing. now there are through holes. This makes the assembly and disassembly of part-turn actuators and any other attachments much easier.

- The RotoBox series is equipped with flow control and pressure relief valves so reducing the pressure on the excavator hydraulics is no longer necessary!
- The modified bearing of the worm wheel has reduced the overall height. This also reduces weight.
- A worm wheel made of a high strength bronze alloy provides even greater longevity and power.
- With the RB 60 and the RB 120. the hydraulic motor is aligned in the axial direction. which reduces the width dimension and makes it possible to use even narrower. more cost-effective attachments.

## Maximum power

500 I/min





#### THE HKS OIL FEEDTHROUGH

#### **Details**

- > Two sizes available (Standard + XL)
- > Five channels at a flow rate of up to 500 l/min.
- Optional power feedthrough
- Operating pressure of up to 350 bar

With the extra large HKS oil feedthrough. connected hydraulic tools are supplied with a flow rate of up to 500 l/min. oil (pressure difference  $\Delta p=10$  bar (HLP 46 30 °C)\*).

Only the HKS oil feedthrough can get the flow rate supplied by your carrier device to your attachment at the lowest pressure difference. This feature enables your tools to operate at full capacity.

Don't make compromises – put your trust in HKS products!

The unique design and special manufacturing process allow for particularly large channels for greater passage and a low efficiency loss rate. The individual flow rates can be flexibly distributed using multiple connectors. The piping can therefore be optimally adjusted and implemented to suit your carrier device.

Available with five lubricant channels (two for quick couplers. two for the implement. one for the leakage oil line) and a power feedthrough. Special solutions with three. six or seven channels or more by request!

#### Product advantages

- ✓ Maximum capacity for your hydraulic attachments
- ✓ Wear-resistant. high-quality components
- ✓ Your attachment has an operating pressure of up to 350 bar
- Up to 500 l/min. flow rate and extremely low pressure differential
- ✓ Optimum adjustment to any quick coupler
- Electric feedthrough with up to
   12 connections of two amperes each
- Available options for excavator classes of 1–27 t: standard version or extra large (XL) oil feedthrough

Check with our sales department with regard to the hydraulic attachments to be used (milling machines. hammers. or similar equipment).



#### Standard oil feedthrough

- ✓ Weight reduction
- Extremely effective flow rate of up to 52 l/min. and low weight
- ✓ Compatible with the new RotoBox
- ✓ Available even for mini-excavators starting at 1 t
- Minimal back pressure even with viscous hydraulic oil HLP 46 at 30 °C
- ✓ Power feedthrough option (5 + 1 channels)

Oil feedthrough for ROTOBOX	RB 30	RB 60	RB 90	RB 120	RB 200	RB 270
Excavator class (t)	1–3.5	3–6	5.5–9	5–12	11–20	19–27
Weight [kg]	7.5	13	10.5	10.5	10.5	10.5
Flow rate of oil feedthrough system at pressure difference $\Delta p$ =10 bar (HLP 46 30 °C)*	42 [l/min.]	52 [l/min.]				



#### Large oil feedthrough (XL)

- ✓ Compatible with the new RotoBox
- ✓ Incredible flow rate for work that requires power
- ✓ Available for excavators starting with the 5 t class
- Minimal back pressure even with viscous hydraulic oil HLP 46 at 30 °C
- Standard series version comes ready for power feedthrough (5 + 1 channels)

Oil feedthrough for RотоBox	RB 90	RB 120	RB 200	RB 270	RB 380	RB 550
Excavator class (t)	5.5–9	5–12	11–20	19–27	26–33	32–55
Weight [kg]	22.9	22.9	35.5	57.2	By request	245
Flow rate of oil feedthrough system at pressure difference $\Delta p$ =10 bar (HLP 46 30 °C)*	130 [l/min.]	130 [l/min.]	160 [l/min.]	200 [l/min.]	By request	500 [l/min.]

<sup>\*)</sup> The pressure losses indicated were ascertained in the flow of the rotary feedthrough in one direction. Pressure losses caused by attachments such as screw connections or hoses have not been taken into account.


All weights exclude the adapter flange. cover. or screw package.

## XTRATILT









- Tilt up to 2 x 90°
- The XTRATILT for positioning and holding attachments in place
- An additional movement axis for greater versatility and flexibility

Many years of experience and innovation have made the XTRATILT even more robust, reliable and durable. Thanks to the special deflectors on both sides. dirt is prevented from entering the housing of the XTRATILT range. making it maintenance-free from the day it leaves the factory. This feature considerably reduces maintenance costs.

Together with our experts in sales you will find the XtraTilt that meets the needs of your special applications.

#### Details

- ✓ Standard rotating angles: 100°/140°/180°
- ✓ Holding torque of up to 165.000 Nm
- ✓ Operating pressure of up to 250 bar
- to 100 t
- ✓ Further tilting weights available by request

#### Product advantages

- ✓ Maintenance-free operation: no need for re-lubrication and readjustment.
- ✓ Unlimited flexibility: compatible with all quick couplers and carrier devices.
- ✓ Less material excavation: narrower attachment tools can be used. considerably reducing the working width.
- ✓ More precise operation: high holding torques and precise manufacture ensure the exact maintenance of the selected position.
- ✓ Constant torque/holding torque: regardless of the operating angle.
- ✓ Durability:

protection against wear, tear and rust thanks to special manufacturing. annealing and hardening processes which give the robust welded housings the utmost accuracy of shape.







BVC 1-11 t

✓ Tilt angle of 2x90° (180°

#### BVC 2.0 1-12 t

- ✓ Rotating angle: 180°
- ✓ Lower weight and greater torque
- ✓ Installation dimensions and drilling patterns are nearly unchanged







#### BVD 1-16 t

#### Compared to the BVC at the same output:

- ✓ Lower space requirement
- ✓ Ideal fit for all commercially available quick couplers
- ✓ Regardless of the excavator hydraulics. thanks to directly connected load-holding valve
- ✓ Only available with a tilt angle of 180°








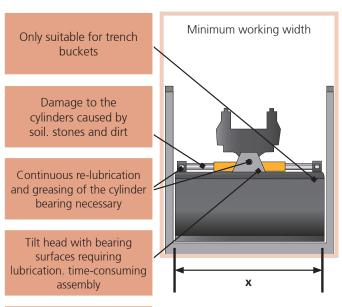
#### BVE 10-100 t

- ✓ Operating pressure of up to 250 bar
- Designed for biologically degradable media (dual seals)
- ✓ Reinforced shaft

## The differences are in the details



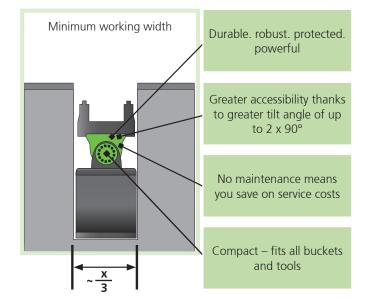




Over time. worn-out connection elements must be replaced

Simplified representation






#### The right choice for harsh everyday conditions

The compact **four-part construction** made from high-quality materials and its high-precision manufacturing make the XTRATILT the most robust rotary actuator in its class.

## Justwhat you need for continuous operation



#### Product advantages at a glance

- End flange with friction bearings. fastening thread and special deflector on both sides BVC 2.0 with enclosed wiper
- Ultimate precision manufacture of paired interleaving
- Actuator centering on both sides for optimum power distribution

- Shaft with mounting flange and friction bearings all in one
- Surface-hardened piston with guiding element
- Surface-hardened and corrosion-resistant housing with screw or weld-type fastening on the feet

# Our service

#### Contact information:

▶ service@hks-partner.com

▶ Phone: +49-6053-6163-619

#### On site. fast

You can always be sure that you will get a high quality HKS product. Likewise. our goal is to succeed in providing the range of functions for daily use.

If you need on-site support once in a while. our service team is glad to provide quick and personal assistance. We offer this service everywhere in Germany.

Because each product is designed and manufactured especially for you. we know exactly which parts were installed. For this reason. if you need details regarding one of our products. we can help you and replace parts quickly.

Our sales and service teams are glad to consult with you on-site as well.

You can take advantage of these maintenance services during the winter months. for example. We offer complete maintenance and wear part replacement at our location so that nothing gets in your way during your everyday work.

It is very important to us that you are satisfied with our products.

Get to know our expert team!



#### State-of-the-art German mechanical engineering

As the cornerstone for today's HKS Dreh-Antriebe GmbH is laid. we are breaking new ground on the mechanical engineering market. Since 1970. in the area of hydraulic. pneumatic. and mechanical components and systems. there has been just one name that you can trust without question: HKS is your specialist when it comes to unsurpassed quality. safety. and performance.

The founders' focus has remained unchanged: finding a customer-specific solution for rotating and tilting masses. For 50 years. HKS Dreh-Antriebe GmbH has been developing. designing. producing. and selling hydraulic and compact pneumatic drives for rotating and tilting masses that are accelerated. braked. precisely positioned and held for customers in a wide variety of industrial sectors.

We develop robust drives especially for contractors and manufacturers of construction equipment and attachments that are suitable for use in harshest application conditions.

Every rotary actuator is developed. produced. and assembled in our facility. With our highly advanced CNC machines as well as conventional machines. a blank is made into a high quality. durable rotary actuator. Our manufacturing is done entirely in-house. We purchase only a few individual components such as sealing rings from external partners.

We are convinced that the quality of our rotary actuators. which is acknowledged worldwide. can only be produced if we manufacture and assemble in-house.

In a visit to our production facilities. you can see for yourself that Made in Germany quality is what we actually produce every day. We would be happy to explain our development process. all the way from design to after-sales service.

#### HKS – we turn the world





## Many years of experience – satisfied customers



#### HPM GmbH – Goslar

Mr. Winter. a machinist at HPM According to Straßenund Tiefbau GmbH. "The clear advantage is that HKS products without cylinders make our work a great deal easier. We installed a TR-K 60 and the reason we did it was not only its great flexibility. but also because the TiltRotator makes maintenance-free work possible."



#### Immo Herbst GmbH – Frankfurt am Main

Till Kuhlig on the newly installed TiltRotator: "Not only was the service fantastic and the installation simple and uncomplicated. but the TiltRotator makes it possible to work in narrow. otherwise inaccessible places. which was a crucial point for us. In gardening and landscaping work. it's important that the machine doesn't have to move too much. on lawns. for example. so that plantings are not damaged. which is simply quite possible when you use the TiltRotator."



#### Enquiry code/order code

When making an enquiry. please quote the order code by e-mail. fax or telephone.

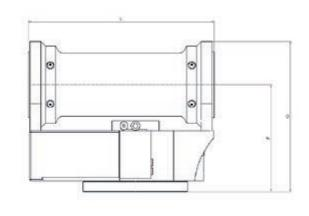
Your data:									
Company:				Phone:					
				Fax:					
Road:				E-mail:					
Town. place:				Internet:	WWW.				
Product				Detail	s about h	nydraulic exc	avator/carrier	machine	
□ BVC	□ BVD	□ BVE	□ BVF Tilt angle:	Manu	facturer:				
□ Solo	Lugs	□ Combinatio	□ 100° □ 140° □ 180°	Mode Year o			Load class:		
☐ XtraFlow oil fo	eedthrough			Serial	iacture.		J		
□ RB Solo □ TR Solo	□ RB-K	□ Standard oil fe □ XL oil feedthre □ Power feedthre  Tilt angle: 110° □ Standard oil fe □ XL oil feedthre □ Power feedthre	ough ough eedthrough ough	No. of Grab t Hamm 2. Gra Hamm	e:  12 V free hydra urning circ er shear ci b turning c er line pre	aulic circuits c  cle	☐ proportional ☐ proportional ☐ proportional ☐ yes ☐ no	□ black □ black □ black	:/white :/white
<b>L</b> 11(3010				l □ med	chanical wi	ith ball valve	☐ can be s	witched e	lectrically
Technical informat	ion for adapte	r to dipperstick	connection	Leak o	il line?	☐ yes. insta ☐ no	alled: □ left	□ right	
Bolts Ø (mm)	Distance (	Distance (	mm)	Quick Currer		/draulic syster	r excavators <5 m installed?	t)? □ yes	
		bolt cer	etween tilt axis and iter axis	Second quick o	d model of coupler: chanical	□ hydrauli		□ no	
600		Bolts Ø (mm)		:		<b>nformation</b> achments use		□ no	
				If so. w	vhich ones	;?	ш: ш усэ		
Operating materia	l (hydraulic me	edium)							
					d warranty es departn		milling insert – p	olease che	ck with
Pomarks					•		lo you need for	the tool?	
Remarks:					ydraulic c		Leak oi		□ no
					ydraulic c ydraulic c		Leak oi	•	
				ШΖП	yuraulic C	LiiCuits	LEAK OI	ı <b>u</b> yes	□ no

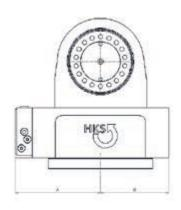
## Technical data TILTROTATOR

			-										
TILTROTATOR	TR	20	TR	35	TR	60		TR 90			TR 120		
Excavator class (t)	2.0-	-2.5	2.4-	-3.5	3-	-6		5.5–9			8–12		
Oil feedthrough model	-	Standard	-	Standard	-	Standard	-	Standard	XL	-	Standard	XL	
Flow rate of oil feedthrough system at pressure difference $\Delta p$ =10 bar (HLP 46 30 °C)* [l/min]	-	42	-	42	-	52	-	52	130	-	52	130	
Designated RoтoBox	RB	30	RB	30	RB	60		RB 90			RB 120		
Weight of RотоВох excluding rotary feedthrough [kg]	40 aı	nd up	40 aı	nd up	78 ar	ıd up		110 and up	)	110 and up			
Permitted axial load max. [N]	95.	000	95.	000	100.	000		130.000	***************************************		160.000		
Permitted radial load max. [N]		000	48.	000	95.0	000		110.000			140.000	•	
Torque @ 175 bar [Nm]	8	10		10	1.3	50		3.000			3.500	•••	
r/min. @ l/min. at max. 175 bar	8 @ 28	3 l/min.	8 @ 28		8 @ 28	l/min.	8	3 @ 33 l/mir	٦.	8	3 @ 45 l/mir	٦.	
Recom. max. bucket width [mm]	1.1	100	1.2	200	1.4	00		1.500			1.600	•	
Designated BVC-R	BVC	-R 90	BVC-	R 100	BVC-I	R 110		BVC-R 13	30		BVC-R 140		
Tilt angle	1.	10°	1 1	10°	11	0°		110°		110°			
Amount of oil required per 6 sec. tilt time	3 1/	min.	5 1/	min.	7 l/r	nin.		13 l/mir	١.		21 l/mir	1.	
Displacement [dm³]	0.2	288	0.4	113	0.0	53		1.3			2.03		
Torque @ 210 bar [Nm]	1.7	700	2.6	500	3.5	00		7.400			10.000		
Holding torque @ 210 bar [Nm]	5.0	000	7.5	500	11.0	000		17.500			22.000		
Weight [kg]	2	.7	3	5	5	8		75			99		
Dimensions													
A [mm]	1	76	1	76	20	00	***************************************	223	***************************************		251		
B [mm]	1	12	1	12	14	15		159					
F [mm]	193	223	198	228	222	254	249 279 292		266	296	309		
G [mm]	263	293	273	303	307	339	355	385	398	378	408	421	
L [mm]	3	01	3!	53	48	34	•	480			540		
Total weight of TR excluding rotary oil feedthrough [kg]	67 and up	89 and up	75 and up	97 and up	135 and up	171 and up	180 and up	193 and up	230 and up	209 and up	240 and up	280 and up	

Deliveries and services based solely on our Terms and Conditions.

Exact values for your specific actuator can be found in the respective technical drawings or operating instructions.







<sup>\*)</sup> The pressure losses indicated were ascertained in the flow of the rotary feedthrough in one direction. Pressure losses caused by attachments such as screw connections or hoses have not been taken into account.

All weights exclude the quick coupler. adapter to dipperstick connection. adapter flange. cover. or screw package.

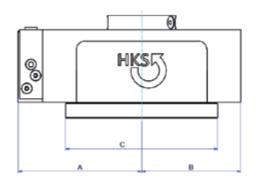
#### Technical data **RoтоВох**

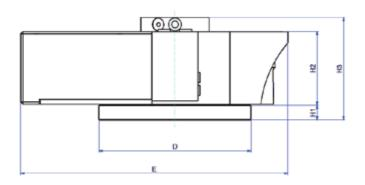


RотоВох	RB	30	RB	60		RB 90			RB 120		
Excavator class (t)	1–	3.5	3-	-6		5.5 - 9			5–12		
Oil feedthrough model	-	Standard	-	Standard	-	Standard		-	Standard	XL	
Flow rate of oil feedthrough system at pressure difference $\Delta p=10$ bar (HLP 46 30 °C)*	-	42	-	52	-	52	130	-	52	130	
Weight of RoтoBox excluding rotary feedthrough [kg]	40 and up		78 and up			93 and up	)	110 and up			
Permitted axial load max. [N]	95.	000	100	000		130.000		160.000			
Permitted radial load max. [N]	48.000		95.	000		110.000		140.000			
Torque @ 175 bar [Nm]	810		1.3	50		3.000		3.500			
r/min. @ l/min. at max. 175 bar	8 @ 28 l/min.		8 @ 28	l/min.	8	3 @ 33 l/mii	n.	8 @ 45 l/min.			
Recommended max. bucket width [mm]	1.3	1.200		1.400		1.500		1.700			
Dimensions											
A [mm]	1	76	200			223		251			
B [mm]	1	12	14	15		159		180			
C [mm]	2	55	29	90	2	40	400	26	55	400	
D [mm]	2	90	27	75	2	40	360	26	55	360	
E [mm]	4	25	48	31		482			530		
H1 [mm]	3	30	3	2	3	30	43	3	0	43	
H2 [mm]	1	06	12	29		137		151			
H3 [mm]	146	172	188	198	190	192	205	201	206	231	

Deliveries and services based solely on our Terms and Conditions.

Exact values for your specific actuator can be found in the respective technical drawings or operating instructions.







	RB 200			RB 270		RB 380	RB 550				
	11–20			19–27		26–33	32–55				
-	Standard	XL	-	Standard	XL	By request					
-	52	160	-	52	52 200 By request						
	159 and up	)		260 and up		500 and up	~800				
***************************************	210.000	•••••		400.000		520.000	850.000				
***************************************	180.000	•		250.000		310.000	500.000				
***************************************	4.700	•		8.000		12.500	12.000				
	6 @ 45 l/mir	١.		6 @ 55 l/min		6 @ 80 l/min.	5 @ 82 l/min.				
	1.800			2.000		By request	2.600				
	268			292		375	355				
	215			280		375	300				
	330	490	3	80	600	600	880				
	330	490	3	80	500	600	600				
	580			721		-	320				
	32	44		2	56	-	400				
	165			185		260	400				
197	222	251	187	212	290	-	_				

<sup>\*)</sup> The pressure losses indicated were ascertained in the flow of the rotary feedthrough in one direction. Pressure losses caused by attachments such as screw connections or hoses have not been taken into account.

All weights exclude the quick coupler. adapter to dipperstick connection. adapter flange. cover. or screw package.

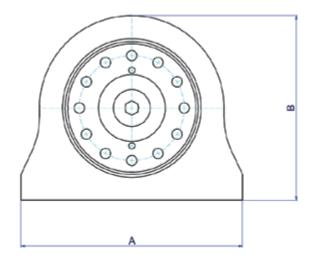
## Technical data XTRATILT

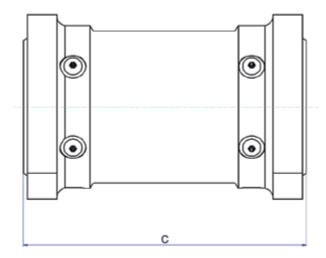
	XtraTilt Size	8	85		100			115			125			130			160		20	new 00
	Excavator class (t)		1.9	1.	6 - 2	.5	2.	3 - 4	.2	4	- 6.	2	6		5	7.	3 - 1	0	9.8	- 12
C 2.0 series new	XtraTilt BV series	U	S	C 2.0	۵	S	C 2.0	۵	S	C 2.0	۵	S	C 2.0	۵	S	C 2.0	۵	S	C 2.0	S
	Holding torque [Nm]	2.000	2.000	2.100	2.400	2.100	4.300	4.300	4.300	000.9	8.200	000.9	11.000	11.000	11.000	17.500	17.500	17.500	24.000	24.000
	Working pressure [bar]	210	210	210	210	210	210	210	210	210	210	210	210	210	210	210	210	210	210	210
	Tilt angle	180°	180°	180°	178°	180°	180°	178°	180°	180°	178°	180°	180°	178°	180°	180°	178°	180°	180°	180°
	Displacement [dm³]	0.238	0.238	0.323	0.296	0.323	0.513	0.527	0.513	0.693	0.84	0.693	1.045	1.06	1.045	2.064	1.91	2.064	2.284	2.284
	Weight [kg]	16.8	17	20	26	21	49	42	49	29	09	59	89	85	69	102	114	105	142	142
	A [mm]	164	170	150	190	170	220	220	215	220	275	240	270	300	270	300	290	320	382	330
	B [mm]	152	176	152	179	176	187	192	207	212	232	210	227	592	227	592	273	287	310	315
	C [mm]	194	197	245	205	245	344	275	344	345	275	345	345	275	345	383	360	383	400	400

Sizes BVC 140, 180 and BVC 225 by request.

Previous models (BVC) in inventory and the corresponding rotating angles that have been replaced by the new BVC 2.0 are available by request.

<sup>\*)</sup> Manufactured by request





XtraTilt Size	240	250	260	270	290	300	350	400*	420*	450*
Excavator class (t)	11 - 16	15 - 23	22 - 26	25 - 29	28 - 34	28 - 38	37-50	48-60	58-70	68-100
XtraTilt BV series	E	Е	Е	Е	Е	Е	Е	Е	Е	E
Holding torque [Nm]	34.000	40.000	43.000	54.000	80.000	90.000	100.000			
Working pressure [bar]	250	250	250	250	250	250	250			
Tilt angle	100° 140° 180°	100°	100°	100°	100°	100°	100°			
Displacement [dm³]	1.851 2.591 3.331	1.777	3.29	3.765	4.239	5.742	7.969	By request	By request	By request
Weight [kg]	166 186 206	202	269	334	365	555	969	By	By	By
A [mm]	390	412	450	492	490	570	809			
B [mm]	328	353	380	400	400	478	515			
C [mm]	354 412 470	368	420	460	534	540	292			

Further sizes and tilt angles available by request  $\blacktriangleright$  vertrieb@hks-partner.com

All weights exclude quick coupler and adapter to dipperstick connection.

Deliveries and services based solely on our Terms and Conditions. Exact values for your specific actuator can be found in the respective technical drawings or operating instructions.



#### TILTROTATOR • ROTOBOX • XTRATILT





- Scan me
- (f) facebook.com/HKSDrehAntriebe
- witter.com/HKSDrehAntriebe
- youtube.com/HKSDrehAntriebe
- (in) linkedin.com/company/hks-dreh-antriebe-gmbh
- instagram.com/hks\_drehantriebe

Your partner

HKS Dreh-Antriebe GmbH® • Leipziger Straße 55 • 63607 Wächtersbach-Aufenau • Germany • Phone +49-6053-6163-0 • Fax +49-6053-6163-639

**Copyright** 2023 HKS Dreh-Antriebe GmbH® DIN EN ISO 9001:2015 BSI-certified

Illustrations are approximations. No guarantee for the information provided. We accept no liability for typographical errors. modifications. or errors.